

Featuring Antimicrobial Protection





Well Above The Rest®



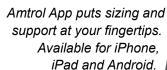
Amtrol Inc. invented the first pre-pressurized well tank over 50 years ago. This revolutionary product featured an innovative design using a hoop ring and groove to lock the diaphragm, liner and shell together in a totally unique way.



This tradition of innovation continued with Amtrol's Next Generation Well-X-Trol, which utilized high strength steel to deliver a 150 psig working pressure - 20% higher than competitive well tanks to earn an industry leading 7 year warranty.

Now Well-X-Trol is combining the patented Turbulator™ with antimicrobial liner protection to deliver Clean Water Technology™ in every tank.

Well-X-Trol - the world's most trusted brand in well tanks; setting the standard for quality, reliability and performance.











Invented the pre-pressurized well tank 1963



Built current Rhode Island manufacturing facility 1972

Invented the indirect-fired Hot Water Maker® 1980







1988



AMTROL registered ISO 9001

1992



1954 Invented the diaphragm



1967 Invented the refrigerant gas cylinder



1975 Entered the commercial products business



1986 Invented the top coil indirect Hot Water Maker®

1991 Invented the thermal

expansion tank



The First and Still the Best.



Contractors earn valuable rewards points for every Well-X-Trol well tank installed. Visit amtrolrewards.com for complete details.





7 Year Warranty

 Installers asked for it - we delivered.
 A Well-X-Trol exclusive and the best warranty in the industry.

High Strength Steel

 Deep-drawn domes are double the strength of rolled steel.

Multi-Dome Construction

- · Provides internal bracing for added strength.
 - · Prevents diaphragm over-extension.

Heavy Duty Butyl Diaphragm

- The industry's thickest diaphragm provides extra strength and flexibility.
- Seamless design conforms exactly to the shell without stretching, creasing or forming bubbles that could trap water or sediment.
 - · Meets stringent FDA requirements.

Positive Diaphragm Seal

- Unique hoop ring and groove design secures the diaphragm, liner and shell for added strength and reliability.
- Exclusive welding process eliminates rough spots and sharp edges that can damage the diaphragm and liner.


Stainless Steel System Connection

 High grade stainless steel withstands aggressive water conditions.

Optional Pro-Access® Connection

 Piped to stand for fast, easy installation.





Well Above The Rest®

150 psig Working Pressure

- 20% higher rating than competitive well tanks.
- Every tank is pressure tested for added safety.
- Precharged to 38 psig for the most common pump cut-in pressure.

Projection Welded Air Valve

- · Eliminates leak paths found on threaded valves.
- · Maintains air charge better than mechanical seals.

Tuf-Kote[™] **HG Indoor/Outdoor Coating**

- Stands up to the most severe conditions.
- · Standard on all models; available in blue, tan and gray.

Antimicrobial Liner



Fresh Water Turbulator™







DuraBase® Composite Tank Stand

- Optional composite stand features patent pending design.
- UV resistant material is rugged and will never corrode.
- · Available separately as a spacer for steel stand models.

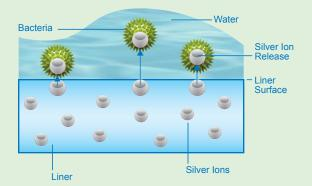
Clean Water Technology™ in Every Tank

Antimicrobial Liner and Turbulator work together to keep tank surfaces clean.



Antimicrobial Liner Protection

- · Neutralizes bacteria on contact.
- Safe, Silver-Ion technology only targets active microorganisms.
- Long lasting compound is molded into the water reservoir lining.





Fresh Water Turbulator™

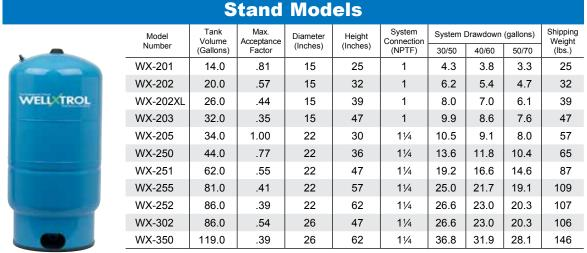
- Patented diffuser agitates incoming water stream.
- · Water-jet scrubbing action prevents sediment buildup.
- Eliminates stagnant water in VFD applications.
- Helps extend the life of the tank.





InLine Models Tank Max. System Shipping Diameter Height System Drawdown (gallons) Volume Acceptance Connection Weight Number (Inches) (Inches) (Gallons) Factor (NPTM) 30/50 40/60 50/70 (lbs.) 0.5 WX-101 8 5 20 45 13 3/1 0.6 0.6 WX-102 9 4.4 .55 11 15 3/4 1.4 1.2 1.0 WX-103 7.6 43 11 22 3/4 24 2.0 18 15 WELL TROL WX-104 10.3 1.00 15 18 1 3.2 2.8 2.4 20 WX-200 14.0 .81 15 22 4.3 3.8 3.3 22 1

Tan and Gray: Available on all models. Use suffix T or G.



DuraBase®: Available on all models except WX-252. Use suffix D.

Pro Access®: Available on all models except WX-201, WX-252 and DuraBase® models. Use suffix PA.

Tan and Gray: Available on all models except WX-252. Use suffix T or G.

Underground Models											
WELLYTROL	Model Number	Tank Volume (Gallons)	Max. Acceptance	Diameter (Inches)	Height (Inches)	System Connection (NPTF)		Drawdown	,	Weight	
	WX-200UG	14.0	Factor .81	15	22	1	30/50	40/60 3.8	3.3	(lbs.) 22	
	WX-202UG	20.0	.57	15	30	1	6.2	5.4	4.7	30	
	WX-250UG	44.0	.77	22	33	11⁄4	13.6	11.8	10.4	60	
	WX-251UG	62.0	.55	22	44	11⁄4	19.2	16.6	14.6	83	

Model Specifications & Sizing

Wall Hung Model for VFD Systems



Model	Tank Volume (Gallons)	Max. Acceptance Factor	Dimensions			System Connection	System Drawdown (gallons)			Shipping Weight
Number			Length (Inches)	Width (Inches)	Height (Inches)	(NPTM)	30/50	40/60	50/70	(lbs.)
WX-102VFD	4.4	.55	15	11	12	3/4	1.4	1.2	1.0	13

Includes Universal VFD Control Mounting Bracket.

Pump Stand Models Max. Dimensions System Shipping System Drawdown (gallons) Model Volume Acceptance Connection Length Width Height (Inches) (Gallons) (NPTM) Factor 30/50 40/60 (lbs.) (Inches) WX-102PS 4.4 .55 15 12 3/4 1.4 1.2 1.0 13 WX-105PS 5.3 .80 18 11 12 3/4 1.6 1.4 1.3 15 WX-110PS 23 12 7.4 .56 11 3/4 2.3 2.0 1.8 18 WX-200PS 14.0 22 15 16 4.3 3.8 3.3 29 WX-202PS 20.0 30 15 16 6.2 5.4 4.7 35 .57 WX-202H 20.0 30 16 1 6.2 33

All Well-X-Trol Well Tanks feature: Stainless Steel System Connection. Maximum Working Pressure: 150 psig

Maximum Operating Temperature: 200° F.

Factory Pre-charge: 38 psig.

ESP Sizing Table							
Pump Discharge	l 4	ps Up To 3/4 hp & Minute Run Time		Pumps Over 3/4 hp & 2 Minute Run Time			
Rate (Approx. GPM)	30/50 PSIG	40/60 PSIG	50/70 PSIG	30/50 PSIG	40/60 PSIG	50/70 PSIG	
5	WX-202	WX-202	WX-202	WX-205	WX-205	WX-250	
7	WX-202XL	WX-203	WX-203	WX-250	WX-251	WX-251	
10	WX-205	WX-205	WX-250	WX-251	WX-255	WX-302	
12	WX-250	WX-250	WX-251	WX-255	WX-255	WX-350	
15	WX-250	WX-251	WX-251	WX-302	WX-350	WX-350	
20	WX-251	WX-255	WX-302	WX-350	WX-255 (2)	WX-302 (2)	
25	WX-255	WX-302	WX-350	WX-255 (2)	WX-302 (2)	WX-350 (2)	
30	WX-302	WX-350	WX-350	WX-302 (2)	WX-350 (2)	WX-302 (3)	
35	WX-350	WX-350	WX-255 (2)	WX-350 (2)	WX-350 (2)	WX-350 (3)	
40	WX-350	WX-255 (2)	WX-302 (2)	WX-350 (2)	WX-302 (3)	WX-350 (3)	

The Effective System Protection (ESP) sizing procedure covers modern residential water-use habits, heavy demands and the general increase in water use that has occurred in recent years. ESP sizing is designed to reduce system wear and lower energy consumption by keeping pump starts to a minimum.

Variable Frequency Drive (VFI	2)
Sizing Table	

Sizing rable						
Pump	Pump Motor Horsepower					
Discharge Rate (Approx. GPM)	Tank size at least 20% of pump GPM rounded to next size up. 1/2, 3/4 & 1 hp	Larger pumps = Move up additional tank size. 1 1/2 to 2 hp				
7	WX-102VFD	WX-103				
10	WX-102VFD	WX-103				
12	WX-102VFD	WX-103				
15	WX-103	WX-104				
20	WX-103	WX-104				
25	WX-104	WX-202				
30	WX-104	WX-202				

Sizing chart is to be used in the absence of the VFD manufacturer's tank size recommendation. Selections include additional buffer capacity to minimize pressure fluctuation. A larger tank is always a system enhancement. Tank pre-charge should be set according to drive manufacturer.



Well Above The Rest®

Not all well tanks are created equal and we can prove it. The Tanks on Tour™ mobile education center is traveling throughout the United States and Canada demonstrating the very real differences that make Well-X-Trol® Well Above The Rest®.

All models are Amtrol Rewards™ eligible. Visit amtrolrewards.com



Tanks on Tour™ in front of the Amtrol Education Center.



1400 Division Road, West Warwick, RI USA 02893 T: 401.884.6300 www.amtrol.com



















